UHP Single Stage, Pressure Regulator Internally Threadless, Welded, Stainless Steel aerospace climate control electromechanical filtration fluid & gas handling hydraulics pneumatics process control sealing & shielding

Value Proposition:

The QR4000 is a high purity, high pressure non-tied diaphragm regulator. It utilizes a metal-tometal diaphram seal which provides enhanced leak integrity.

The NPR4000 regulator is for applications involving negative delivery pressures with low pressure gas sources. Typical applications include the delivery of low pressure gases from liquid sources such as WF6, BCL3.



Contact Information:

Parker Hannifin Corporation Veriflo Division 250 Canal Blvd Richmond, California 94804

phone 510 235 9590 fax 510 232 7396 veriflo.sales@parker.com

www.parker.com/veriflo Mobile App: m.parker.com/veriflo



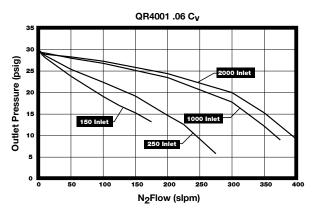
Product Features:

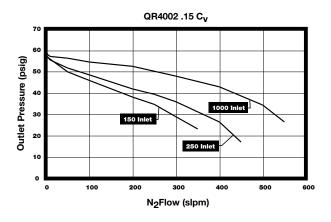
- "VeriClean", Veriflo's custom low sulfur high purity 316L Stainless Steel™ enhances electropolishing, welding and corrosion resistance
- Unique compression member loads the seal to the body without requiring a threaded nozzle or additional seals to atmosphere
- Threadless internal nozzle assembly

- Metal-to-metal diaphragm to body seal assures high leak integrity
- Minimal particle generation
 and entrapment
- Positive upward and downward diaphragm stops
- Standard full internal electropolish

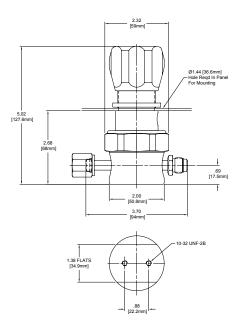
Flow Curves

QR4000



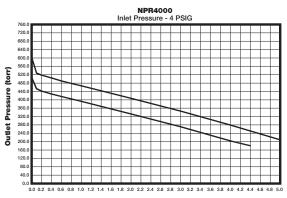


Dimensional Drawing



Additional flow curves available upon request

NPR4000



Flow (LPM)

RANGE TABLE

Basic Model	Ν	Max Inlet PSIG	
Dasic Would	0.06 C _v	0.02 C _V	0.15 C _V
QR4000	400	400	400
QR4001	4000	4000	1250
QR4002	4000	4000	1250
QR4003	4000	4000	4000*
QR4004	4000	4000	1250
QR4005	4000	4000	1250
QR4015	4000	4000	4000*
NPR4000	250	250	250

4000 PSIG max inlet pressure for PCTFE seats only (HP option).
 1250 PSIG max inlet pressure for PEEK and Vespel seats.

When setting the delivery pressure, ensure that the maximum outlet pressure of the regulator is not exceeded for any operating condition including increases in delivery pressure due to flow shutoff and supply pressure effect. Supply pressure effect will result in a significant rise in outlet pressure as the inlet pressure decreases.

The stop settings will be adjusted to accommodate typical inlet and outlet pressure ranges. Please contact the factory if specific stop settings are required.

Refer to the Safety Guide 25000194 and the Pressure Regulators Installation and Operation Guide 25000169 for more information.

DIMENSION TABLE		
Connection Type	End to End Dimension	
1/4" Face Seal	3.70 ± .02 in. (94 ± .5 mm)	
1/2" Face Seal	4.82 ± .02 in. (122.4 ± .5 mm)	
All Tube Stubs	3.70 ± .02 in. (94 ± .5 mm)	

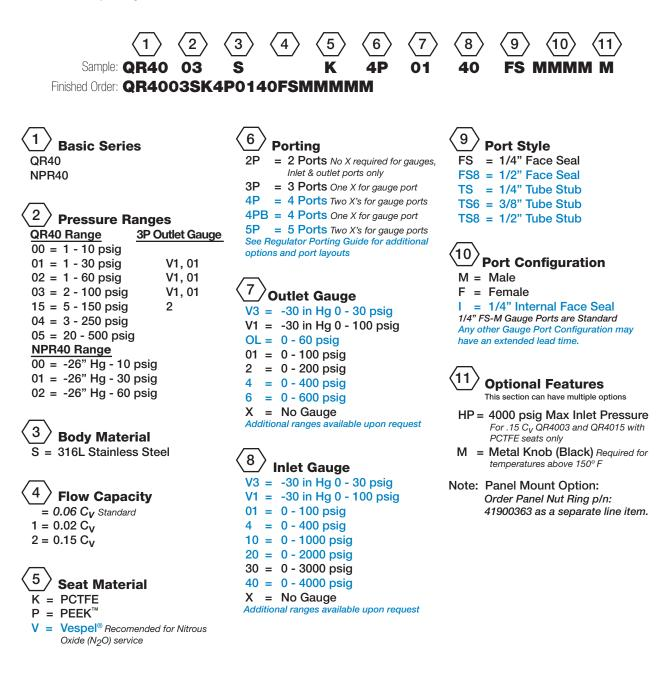
Safety Guide and Installation and Operating Instructions available at www.parker.com/veriflo

Ordering Information

Build a QR4000 or NPR4000 Series regulator by replacing the numbered symbols with an option from the corresponding tables below.

Contact factory for most up to date lead time information.

Blue = Configurations that have selections in blue may have an extended lead time and a minimum order quantity.



Specifications

Materials of Construction		
Wetted		
Body	316L Stainless Steel	
Compression Member	Inconel 625®	
Diaphragm	Hastelloy C-22®	
Pin	Hastelloy C-22® - NPR4000 Only	
Poppet	Hastelloy C-276®	
Poppet Spring	Inconel X750®	
Screen	Hastelloy C-22®	
Seat Options	PCTFE (std), PEEK™ or Vespel®	
Carrier	316L Stainless Steel	
Washer Back-up	316 Stainless Steel	
Non-wetted		
Сар	Nickel Plated Brass	
Nut	316L Stainless Steel	
Knob Options	Aluminum (Black)	
QR4000	ABS (Black)	
NPR4000	ABS (White)	

For additional information on materials of construction, functional performance and operating conditions, please contact factory.

Vespel® is a registered trademark of DuPont Performance Elastomers L.L.C. Hastelloy C-22® is a registered trademark of Haynes International, Inc. VeriOtean™ is a trademark of Parker Hannifin Corporation Inconel® is a registered trademark of Special Metals Corporation PEEK™ is a trademark of Victex plc.

Functional Performance		
Flow Capacity		
Cv Options	C _V 0.06 (std), C _V 0.02, C _V 0.15	
Leak Rate	Inboard Test Method	
Internal	< 4 x 10 ⁻⁸ scc/sec He	
External	< 2 x 10 ⁻¹⁰ scc/sec He	
Supply Pressure Effect	Based upon C _V Option	
QR4000		
0.02 C _V	0.23 psig/100 psig (0.16 barg/7 barg)	
0.06 C _V	0.6 psig/100 psig (0.04 barg/7 barg)	
0.15 C _V	1.5 psig/100 psig (0.1 barg/7 barg)	
Internal Volume	4.0 cc without fittings	
Approx. Weight	1.5 lbs. (0.7 kg)	
Operating Conditions		
Operating Condition	ons	
Operating Condition	DNS Refer to Range Table for specific information	
	Refer to Range Table for specific	
Maximum Inlet	Refer to Range Table for specific	
Maximum Inlet Outlet Options	Refer to Range Table for specific information 1-10 psig (0.07 barg), 1-30 psig (2 barg), 1-60 psig (4 barg), 2-100 psig (7 barg), 3-250 psig (17 barg), 5-150 psig, (10 barg),	
Maximum Inlet Outlet Options QR4000	Refer to Range Table for specific information 1-10 psig (0.07 barg), 1-30 psig (2 barg), 1-60 psig (4 barg), 2-100 psig (7 barg), 3-250 psig (17 barg), 5-150 psig, (10 barg), 20-500 psig (35 barg) 100 torr - 10 psig (-26 in Hg - 0.7 barg) 100 torr - 30 psig (-26 in Hg - 2 barg)	
Maximum Inlet Outlet Options QR4000 NPR4000	Refer to Range Table for specific information 1-10 psig (0.07 barg), 1-30 psig (2 barg), 1-60 psig (4 barg), 2-100 psig (7 barg), 3-250 psig (17 barg), 5-150 psig, (10 barg), 20-500 psig (35 barg) 100 torr - 10 psig (-26 in Hg - 0.7 barg) 100 torr - 30 psig (-26 in Hg - 2 barg) 100 torr - 60 psig (-26 in Hg - 4 barg) Metal Knob required for temperatures	
Maximum Inlet Outlet Options QR4000 NPR4000 Temperature	Refer to Range Table for specific information 1-10 psig (0.07 barg), 1-30 psig (2 barg), 1-60 psig (4 barg), 2-100 psig (7 barg), 3-250 psig (17 barg), 5-150 psig, (10 barg), 20-500 psig (35 barg) 100 torr - 10 psig (-26 in Hg - 0.7 barg) 100 torr - 30 psig (-26 in Hg - 2 barg) 100 torr - 60 psig (-26 in Hg - 4 barg) Metal Knob required for temperatures above 150°F	

OFFER OF SALE:

The items described in this document are hereby offered for sale by Parker-Hannifin Corporation, its subsidiaries or its authorized distributors. This offer and its acceptance are governed by the provisions stated in the detailed "Offer of Sale" elsewhere in this document or available at www.parker.com/veriflo

WARNING USER RESPONSIBILITY

FAILURE OR IMPROPER SELECTION OR IMPROPER USE OF THE PRODUCTS DESCRIBED HEREIN OR RELATED ITEMS CAN CAUSE DEATH, PERSONAL INJURY AND PROPERTY DAMAGE. THIS DOCUMENT IS FOR REFERENCE ONLY. PLEASE CONSULT FACTORY FOR LATEST PRODUCT DRAWINGS AND SPECIFICATIONS

This document and other information from Parker-Hannifin Corporation, its subsidiaries and authorized distributors provide product or system options for further investigation by users having technical expertise.

The user, through its own analysis and testing, is solely responsible for making the final selection of the system and components and assuring that all performance, endurance, maintenance, safety and warning requirements of the application are met. The user must analyze all aspects of the application, follow applicable industry standards, and follow the information concerning the product in the current product catalog and in any other materials provided from Parker or its subsidiaries or authorized distributors.

To the extent that Parker or its subsidiaries or authorized distributors provide component or system options based upon data or specifications provided by the user, the user is responsible for determining that such data and specifications are suitable and sufficient for all applications and reasonably foreseeable uses of the components or systems.

The products described herein, including without limitation, product features, specifications, designs, availability and pricing are subject to change by Parker Hannifin Corp and it's subsidiaries at any time without notice.

Proposition 65 Warning: This product contains chemicals known to the state of California to cause cancer or birth defects or other reproductive harm.

© 2009 Parker Hannifin Corporation





ENGINEERING YOUR SUCCESS.

LitPN: 25000117 Rev: F

Date of Issue 09/2016